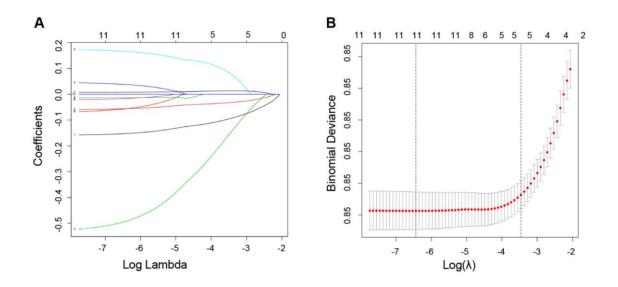
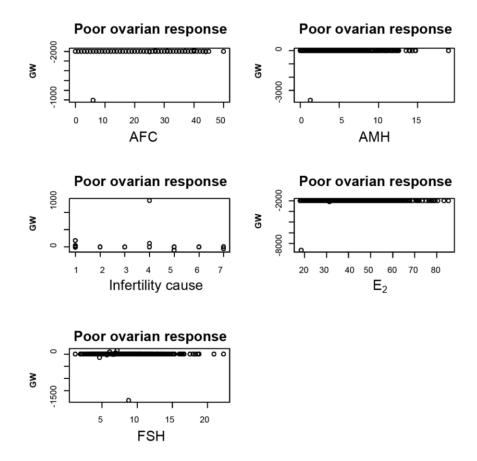
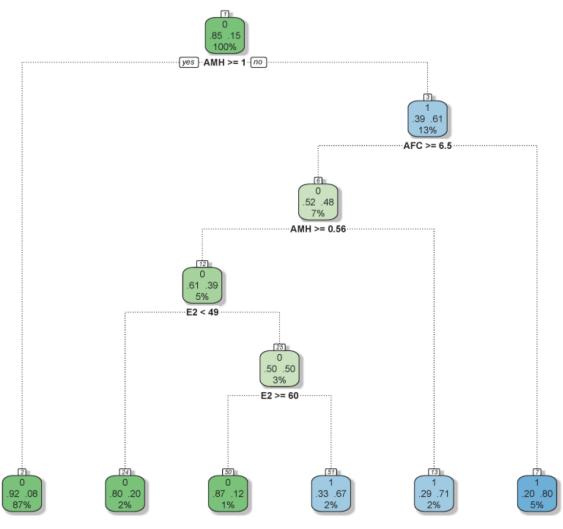
## **SUPPLEMENTARY FIGURES**



Supplementary Figure 1. LASSO Cox regression model. (A) Plot of LASSO coefficient profiles. (B) Plot of partial likelihood deviance for the 11 features in the study cohort.

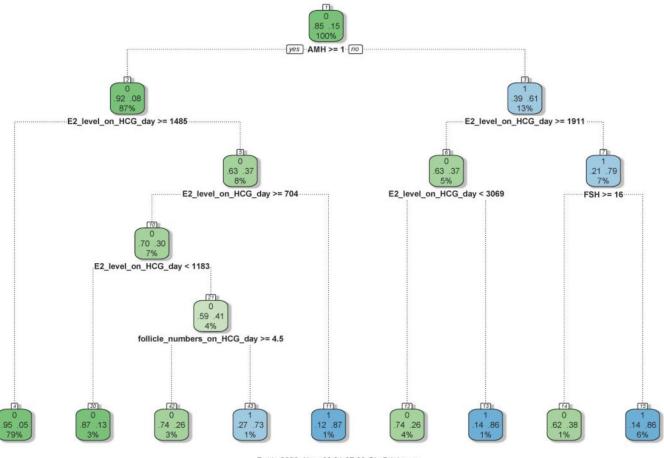






Rattle 2020-Nov-24 20:29:55 Gin Brightman

Supplementary Figure 3. Parameters of decision tree in COS pre-launch models.



Rattle 2020-Nov-09 21:07:33 Gin Brightman

Supplementary Figure 4. Parameters of decision tree in hCG pre-trigger models.